Frei, A. (2006) Distance, mode and frequency of contact in egocentric social networks, *Cosmobilities Network Meeting 2007: Mobilities, space, and inequality*, Basle, September 2007.

# Distance, mode and frequency of contact in egocentric social networks

A Frei

IVT ETH Zürich

September 2007



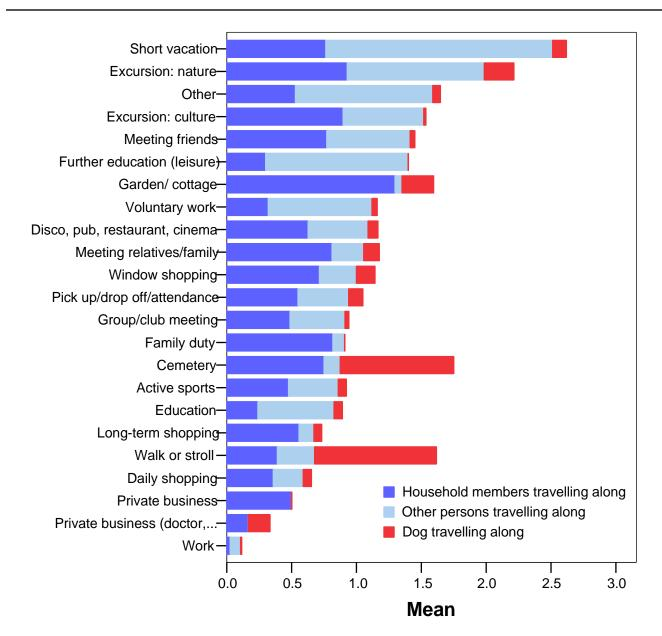


Eidgenössische Technische Hochschule Zürich Swiss Federal Institute of Technology Zurich

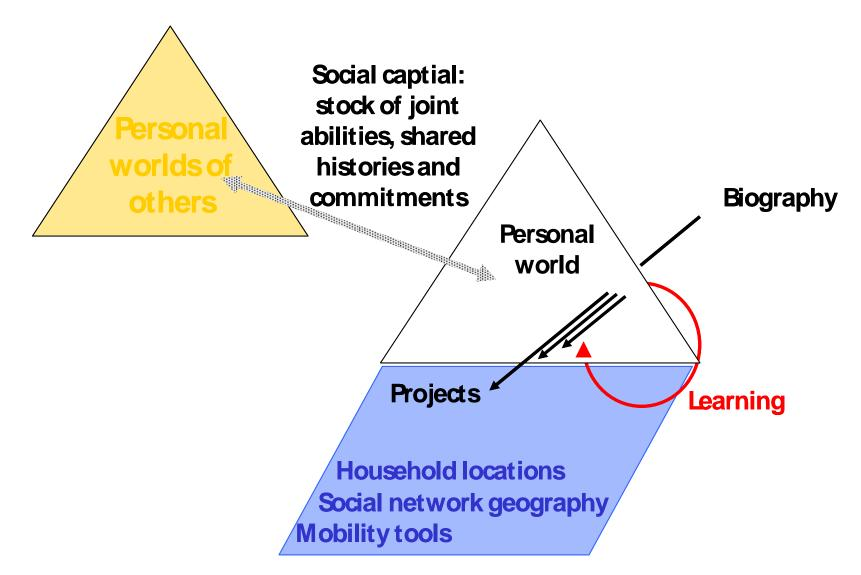
- COST 355 A. Frei and KW Axhausen
- ifmo, Berlin T. Ohnmacht, A Frei and KW Axhausen
- Horizon-Programme (UK DfT) J Larsen, J Urry and KW Axhausen

- Distribution of activities
- Distribution of land use patterns
- Generalised costs on the available infrastructure
- Budget constraints
- Capability constraints

# Number of accompanying travellers (2003 Thurgau)



#### Context: Networked actor



# Items to capture the social network geographies

- Name generators
- Name interpreters
  - Type and length of contact
  - Frequency by mode of contact
  - Home location
  - Description of the last face-to-face contact

# Items to characterise the mobility biography

- Home and second home locations
- Work and school locations
- Household composition
- Mobility tools
- Income

#### Representativeness of the data

Variable	Survey Mean	Population Mean	Difference
Age	50.76	46.90	+8.2%
Variable	Survey Share	Population Share	Difference
Males	43.6%	46.4%	-2.80%
Education			
N.A.	5.2%	2.6%	2.60%
Obligatory schooling	8.0%	12.5%	-4.50%
Vocational training	31.8%	42.3%	-10.50%
Highschool diploma	8.3%	9.2%	-0.90%
Further technical training	20.8%	15.6%	5.20%
University degree	26.0%	17.8%	8.20%
Car available			
Always	44.6%	42.8%	1.80%
Frequently and rarely	17.0%	18.4%	-1.40%
Public transport season tickets			
50% discount card (Halbtax)	49.5%	37.9%	11.60%
National season (GA)	24.6%	14.2%	10.40%
Regional season	13.8%	18.7%	-4.90%

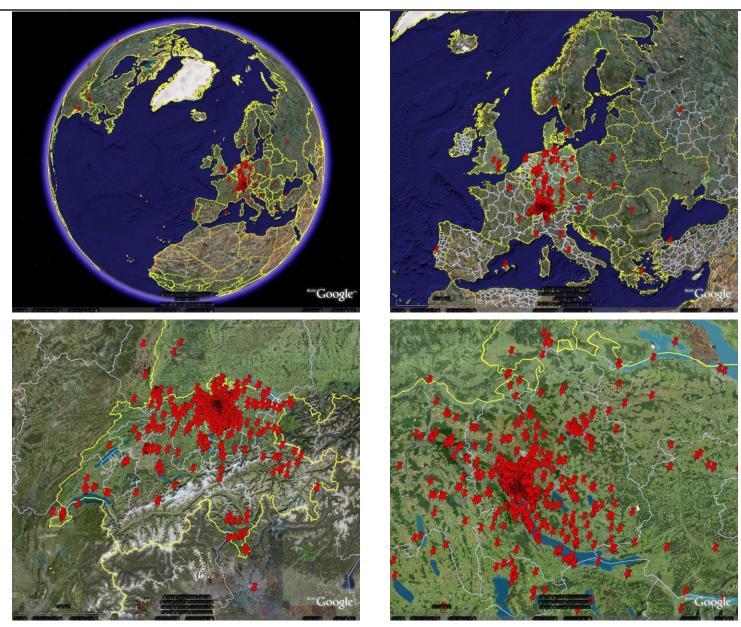
As observed in the Microcensus Travel 2005 (Bundesamt für Statistik und Bundesamt für Raumentwicklung, 2007)

Variable	East York	NCCS	GSS	IVT
Instrument				
Name-generator	1 prompt (feel close to)	11 prompts	1 prompt (discuss important matters)	• •
Generator limitation	6	No limitation	5	No limitation
Ego-centric network				
Size (Ø)	4.70	18.48	3.01	12.35
Share of relative (Ø)	s 0.50	0.44	0.61	0.31
Share of weak ties (Ø)	0.18	0.32	2 0.23	0.48
Duration (Ø)	>10 for 57%	16	; -	20.6
Contact freq. per year (Ø)	150.4	-	- 194.6	59.0

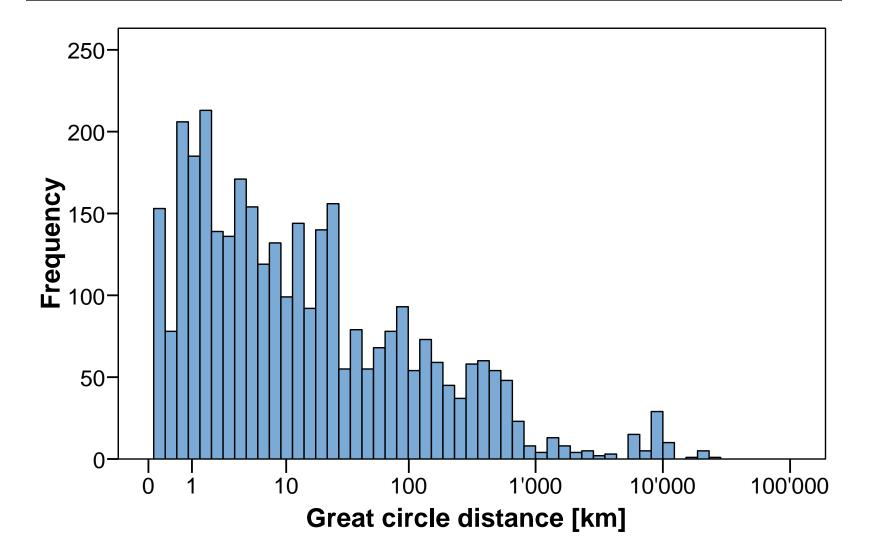
#### Negative binominal regression of the number of relationships

Variable	Mean	St.dev.	Beta	Sign.
Constant			3.092	0.000
Age [years]	53.283	19.163	-0.040	0.002
Age <sup>2</sup> /1000 [years <sup>2</sup> /1000]	3.208	2.081	0.352	0.005
Annual or monthly public transport ticket [y/n]	0.853	0.893	0.242	0.042
Number of relocations []	5.963	3.116	0.038	0.003
University degree [y/n]	0.247	0.430	0.178	0.055
Part time employed [y/n]	0.170	0.382	-0.256	0.020
Retiree [y/n]	0.327	0.469	-0.302	0.045
Children < 18 y [y/n]	0.250	0.434	0.177	0.021
Ν	300			
Adjusted R <sup>2</sup>	0.13			

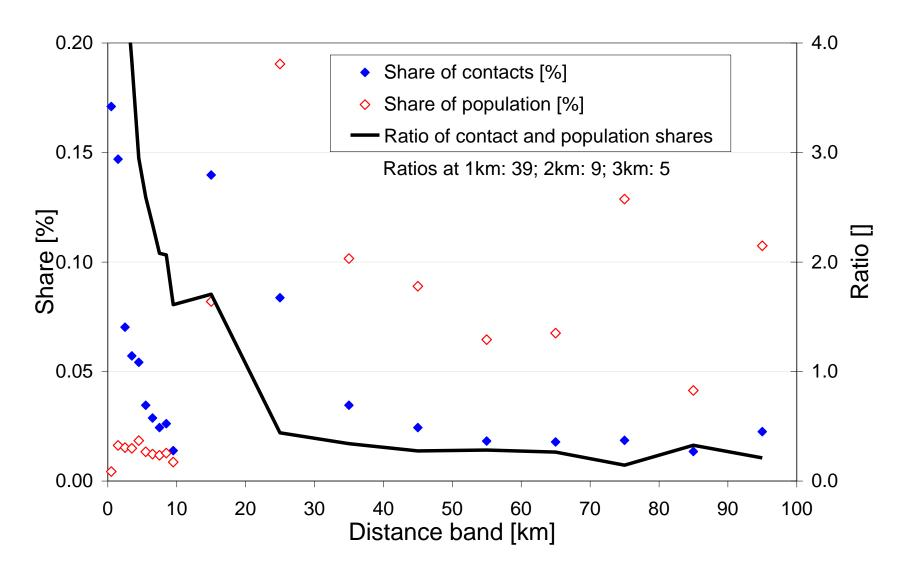
#### Geocoded home locations



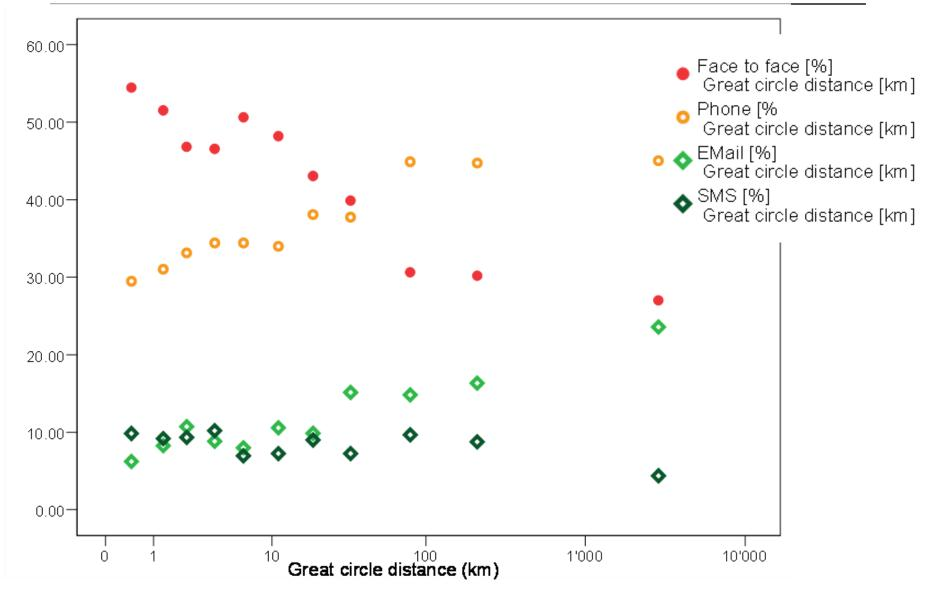
#### **Distance distribution**



#### Contacts and population shares by distance band around Zürich



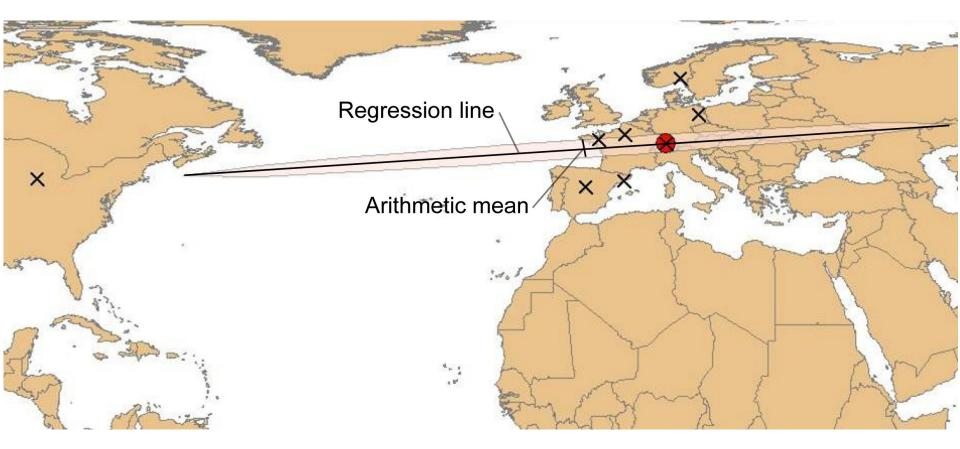
#### Market share by contact mode



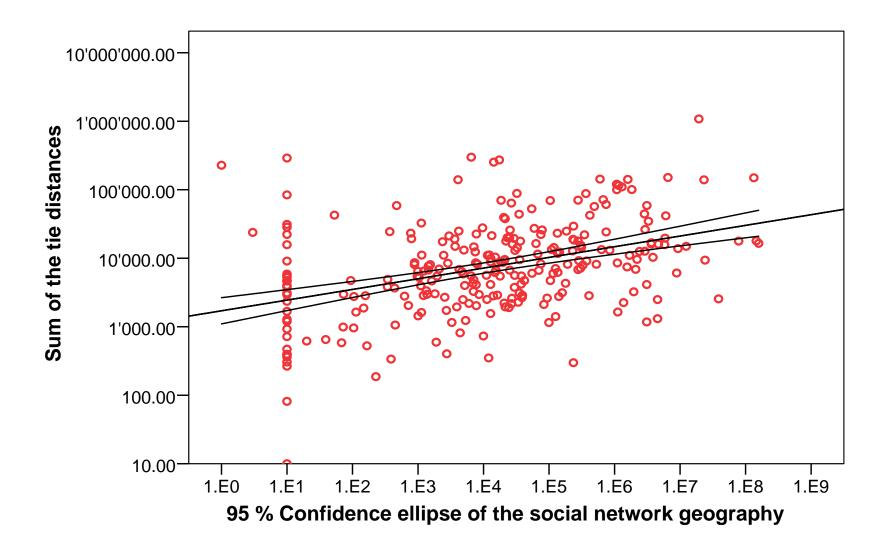
# Market share elasticities

Variables	Face-to- face	Phone	SMS	Email
Duration of contact	-0.01	0.15	-0.34	-0.43
Within 2.5km of respondent	0.04	0.00	-0.12	-0.09
Ln(Great circle distance)	-0.19	0.09	-0.35	0.34
Workmate	-0.06	0.00	0.04	0.10
Family member	-0.06	0.05	0.01	-0.03
Under 30 years	0.00	-0.01	0.08	-0.08
30 to 44 years	-0.02	0.03	0.03	-0.04
60 years and older	0.05	0.02	-0.29	-0.38
Number of moves	0.23	-0.02	-0.58	-0.41
High school	0.01	-0.03	-0.01	0.02
Vocational training	0.05	-0.06	0.05	-0.11
More then 6000 sFr/month	0.05	-0.02	-0.11	-0.12
Driving licence	0.13	-0.13	-0.04	-0.04
Car always available	-0.04	0.05	-0.08	0.00
National season ticket	-0.03	0.01	-0.03	0.07

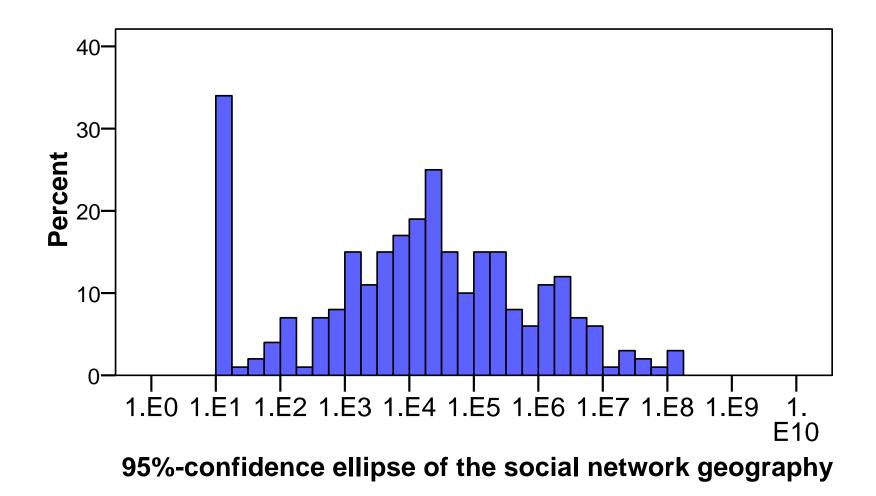
#### Confidence ellipse



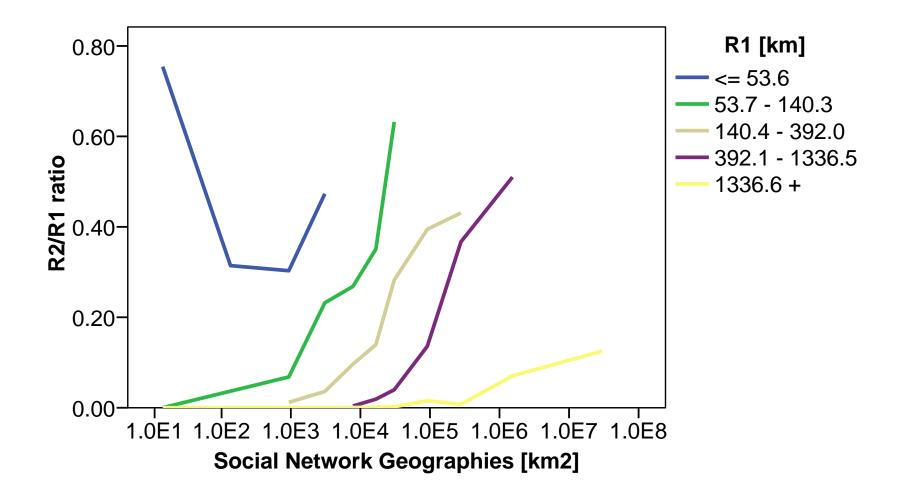
#### Size of social geographies vs. Distance



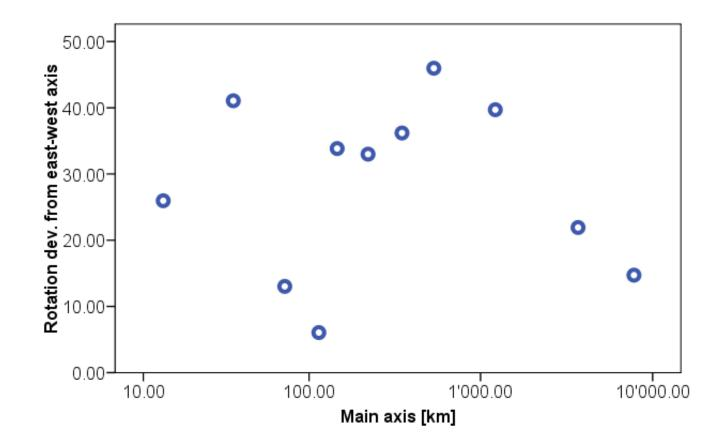
#### Distribution of the social geographies



Germany: 357; U.S.A: 9'629 [10<sup>3</sup> km<sup>2</sup>]



# Orientation of the social geographies



Only values from the 1st thirtile of the axis-ratio are shown (< 0.09).

# Tobit regression of the Ln (social geographies)

			Tobit model		
Variable	Mean	St.dev.	Beta	Sign.	
Constant	-	-	9.929	0.00	
Age [years]	53.430	19.305	-0.296	0.00	
Age <sup>2</sup> /1000 [years <sup>2</sup> /1000]	3.226	2.099	2.946	0.00	
Car ownership [y/n]	0.472	0.500	1.609	0.01	
Number of relationships []	12.406	8.454	0.201	0.00	
Education/workplace changes []	3.336	2.475	0.289	0.02	
Further technical training [y/n]	0.213	0.410	2.485	0.00	
University degree [y/n]	0.245	0.431	2.617	0.00	
Income >6000 sFr./month [y/n]	0.262	0.441	-1.643	0.028	
Ν				286	

Goodness-of-fit

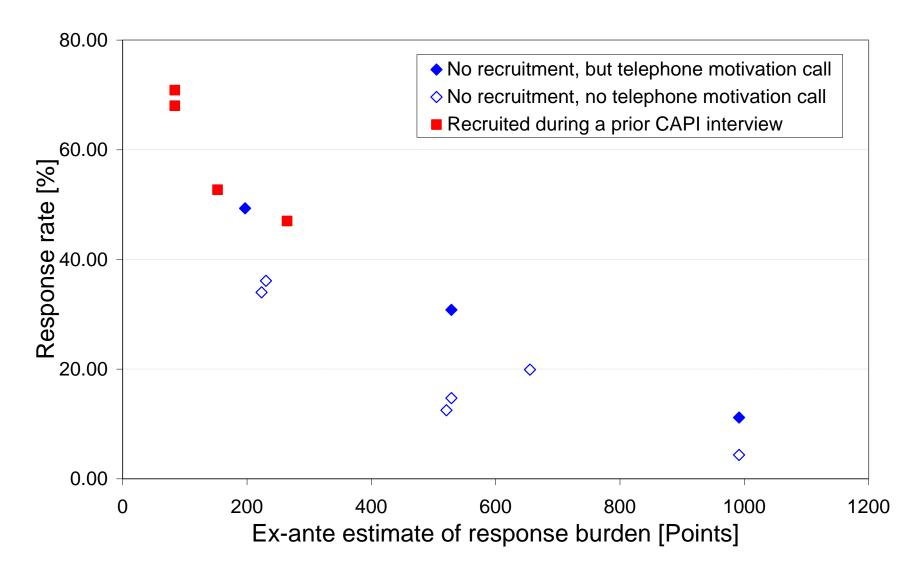
Adjusted R<sup>2</sup>=0.25

- Today's possibilities makes it easy to include spatial components in measuring social networks
- Persons mix local, regional and international contacts for their social capital and their social life
- I&C technologies influences the contact selection by distance
- Size of social geographies can be explained to some extend with the biographies and the socio-demographics

Recruitment rates for survey on social networks and mobility biographies

Phase	Pretest	On-going main study	Share of total	Share of reached by phone
Sample	150	4'200	100%	
Wrong address	0	56	1.3%	
Not reachable by phone	36	1'486	35.3%	
Reached by phone	113	2'714	64.6%	100%
Recruited	14	318	7.5%	11.7%
Interviewed	13	305	7.3%	11.2%
Post-interview questionnaire returned	13	294	7.0%	10.8%

#### Response burden and response rate



Requirements:

- Low dimensional (scalar)
- Describe size, orientation and spread
- Consistency with behavioural possibilities (theoretical intent)

• Ease of calculation

Parametric:

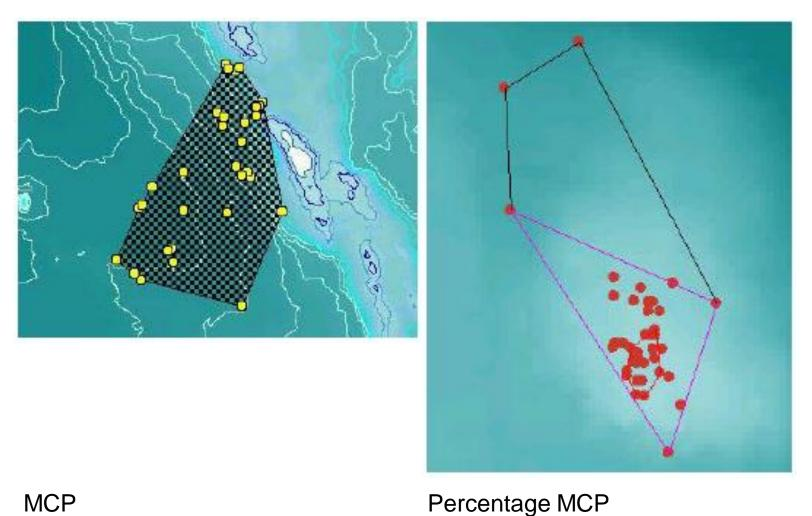
• 95% confidence ellipse (form and type of distribution)

Semiparametric:

- Inclusion geometries (form of geometry)
- (Weighted) shortest path networks (structure of path)
- (Percentage) Minimum convex poligons (convexity)
- Kernel density estimator (form of estimator)

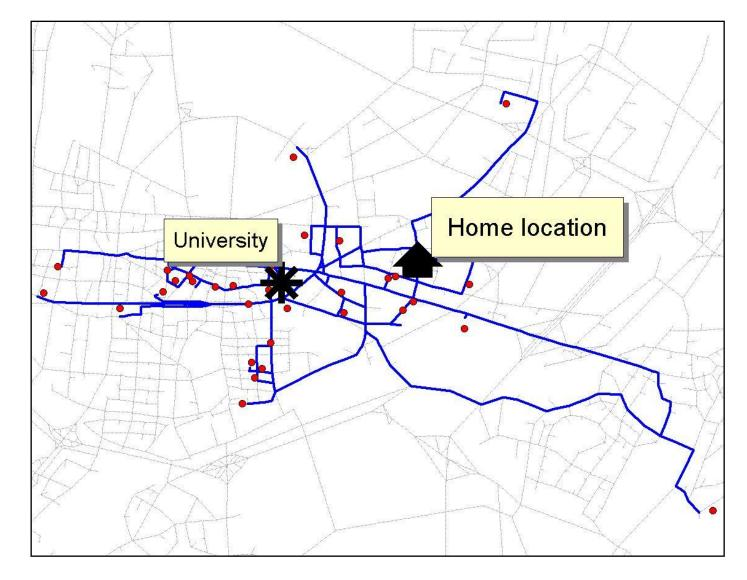
- Wide-ranging distributed places can be measured with the confidence ellipse
- The symmetry of this measurement leads to too big spaces
- Inclusion geometries can relief the symmetry problem

# Measures: Minimum convex polygons (MCP)



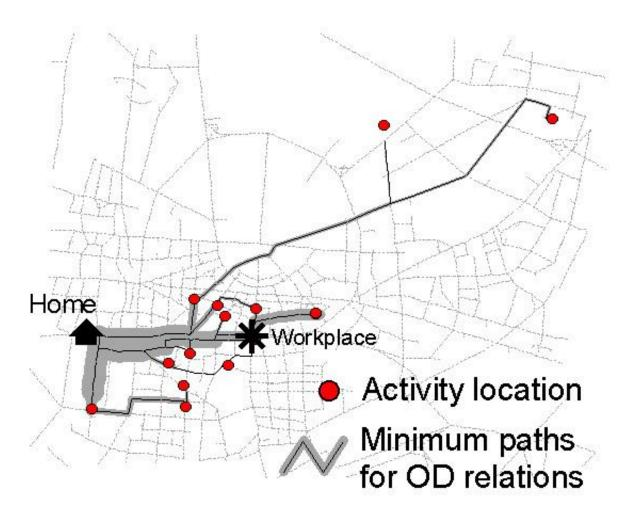
Percentage MCP



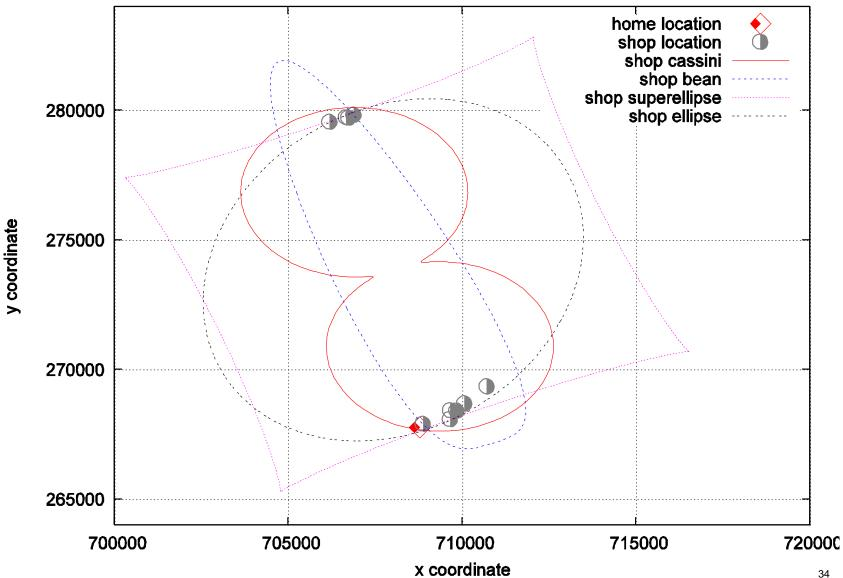


# Schönfelder, 2006

#### Measures: Weighted shortest path network



#### Measures: Inclusion geometries



#### Example geography of a 35 old female

